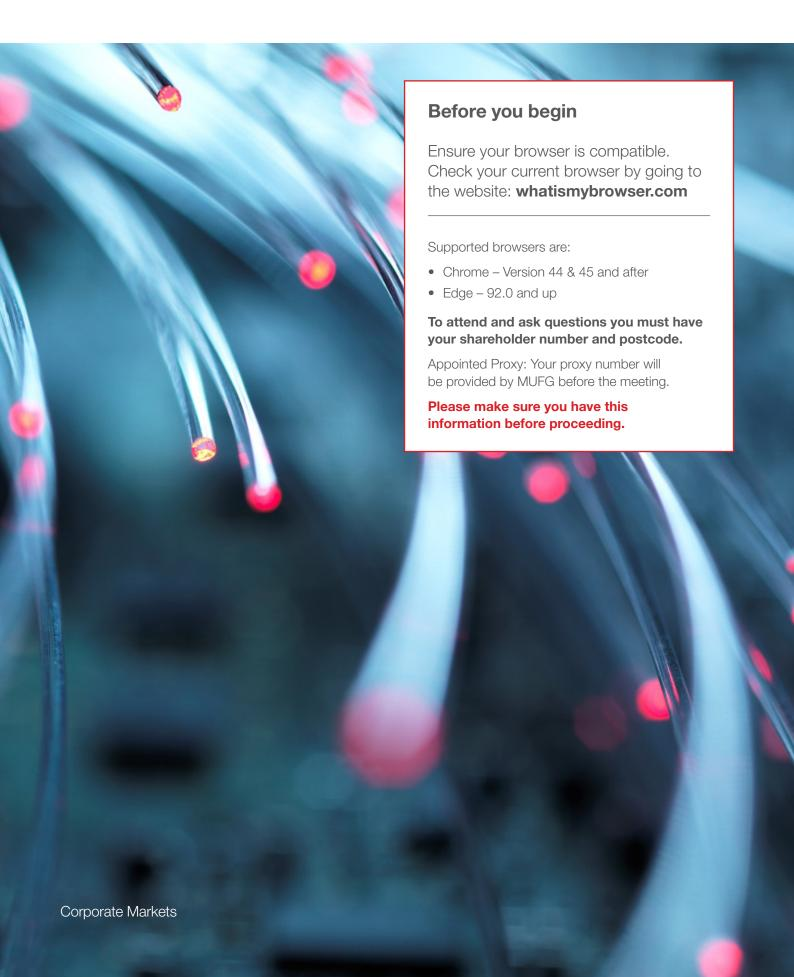



MUFG Corporate Markets
A division of MUFG Pension & Market Services

# Online Meeting Guide





## Step 1

Open your web browser and go to https://meetings.openbriefing.com/DBI25

# Step 2

Log in to the portal using your full name, mobile number and email address, and participant type.

Please read and accept the terms and conditions before clicking on the 'Register and Watch Meeting' button.

- On the left a live video webcast of the Meeting
- On the right the presentation slides that will be addressed during the Meeting
- At the bottom buttons for 'Ask a Question' and a list of company documents to download

**Note:** If you close your browser, your session will expire and you will need to re-register. If using the same email address, you can request a link to be emailed to you to log back in.

# How to ask a question

**Note:** Only verified Shareholders, Proxyholders and Company Representatives are eligible to ask questions.

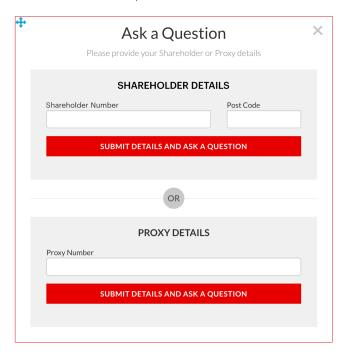
You will be prompted to enter your securityholder number or proxy details before you can ask a question. To ask a question, click on the 'Ask a Question' button either at the top or bottom of the webpage.

#### Contact us

Australia

T +61 1800 990 363 MUFG0004.I SQ 01/25 ISS3

The 'Ask a Question' box will then pop up with two sections for completion.



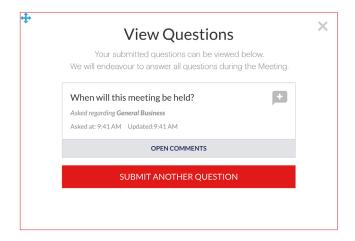
In the 'Regarding' section click on the drop down arrow and select the category/resolution for your question.

Click in the 'Question' section and type your question and click on 'Submit'.

A 'View Questions' box will appear where you can view your questions at any point. Only you can see the questions you have asked.

If your question has been answered and you would like to exercise your right of reply, you can submit another question.

Note, the company will do their best to address all questions.



### Downloads

View relevant documentation in the Downloads section.